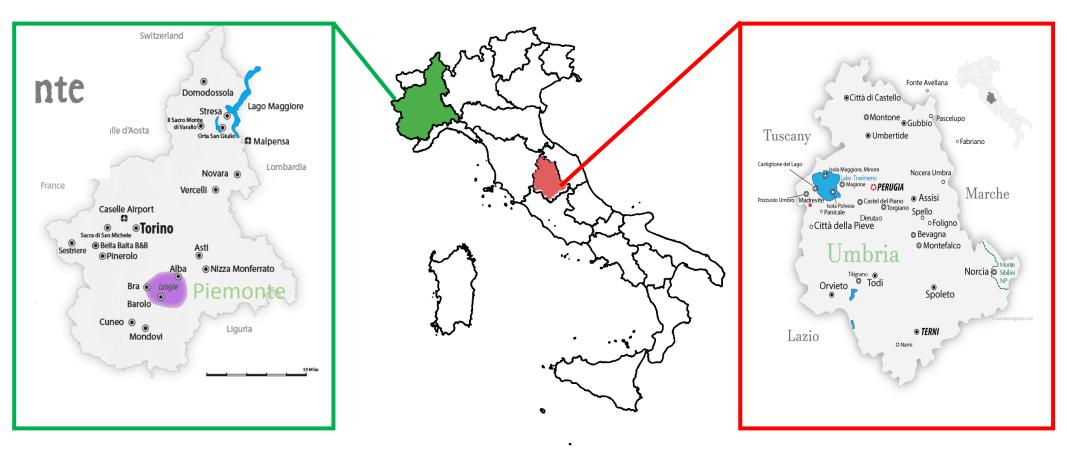


Free status and approval of the eradication programmes in relation to Aujeszky's disease for certain regions of Italy

PAFF Committee – Animal Health and Welfare 24/25 September 2019



Italian Regions to be listed in Annex II of Decision 2008/185/EC Piemonte and Umbria

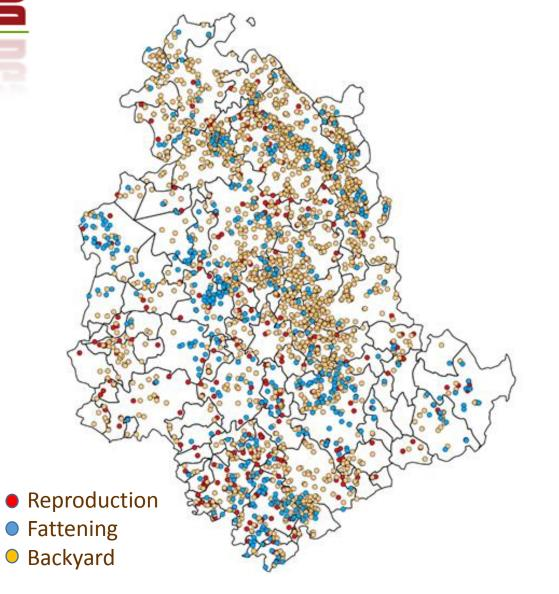


The control programmes have been prepared in accordance with art. 9 of Directive 64/432/EEC:

- surveillance system on the pig population and wild boar;
- compulsory notification of all suspected and confirmed AD;
- Il clinical cases suspected of AD are subjected to field and laboratory investigations;
- while movement restrictions and disinfections are applied to the affected holding.



Umbria - Pig population (2017)



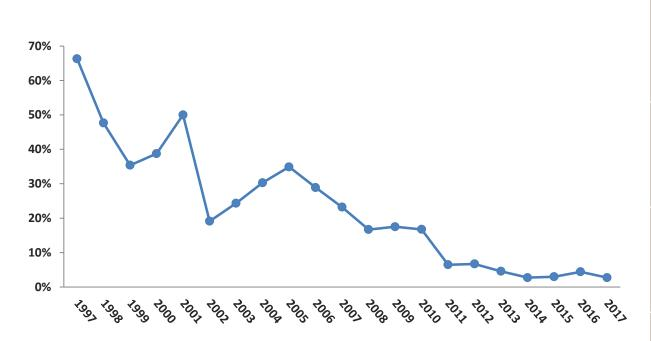
Years		holdings	Animals*
2017	Open cycle reproduction	289	72.699
	Closed cycle reproduction	131	4.967
	Fattening	545	272.460
	Backyard	2.954	16.445
	GMC,AE,DP**	6	-

*Number of animals is provided by the potential capacity of the holdings per category.

** Genetic Material Centre, Animal Enclosures, Dealer Premise.



Umbria - holdings seroprevalence (2013-2017)



Years		Tested holdings	Positive holdings	% pos holdings
2013	Open cycle reproduction	195	9 9	4,60%
	Closed cycle reproduction	70	5	7,10%
	Fattening	235	9	3,80%
	Backyard	126	5	4,00%
	GMC,AE,DP**	3	0	0%
2014	Open cycle reproduction	212	7	3,30%
	Closed cycle reproduction	100	7	7,00%
	Fattening	250	2	0,80%
	Backyard	159	3	1,90%
	GMC,AE,DP**	7	0	0%
2015	Open cycle reproduction	227	12	5,30%
	Closed cycle reproduction	102	5	4,90%
	Fattening	257	3	1,20%
	Backyard	145	0	0%
	GMC,AE,DP**	4	1	25,00%
2016	Open cycle reproduction	220	10	4,55%
	Closed cycle reproduction	110	8	7,27%
	Fattening	152	3	2,00%
	Backyard	52	3	5,80%
	GMC,AE,DP**	4	0	0%
2017	Open cycle reproduction	243	7	2,88%
	Closed cycle reproduction	116	6	5,17%
	Fattening	123	0	0%
	Backyard	9	0	0%
	GMC,AE,DP**	3	0	0%

*Number of animals is provided by the potential capacity of the holdings per category. ** Genetic Material Centre, Animal Enclosures, Dealer Premise.



Piemonte - Pig population (2018)

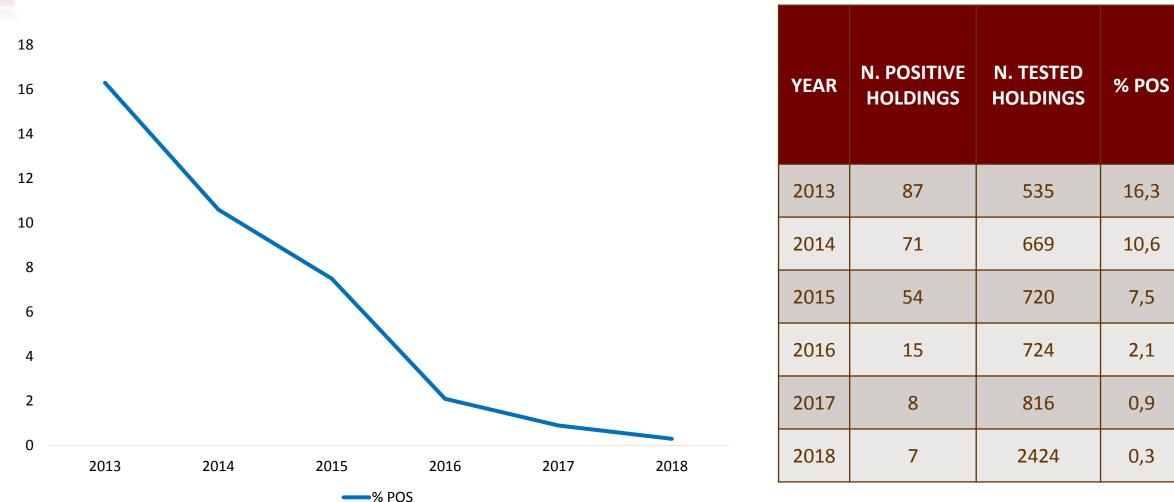
Category	N. active holdings *	N. animals **
Breeding herds	277	359.342
Fattening herds (> 30 animals CC)	382	464.158
Fattening herds (> 30 animals TP/TV)	364	337.297
Fattening herds (< 30 animals)	250	918
Weaning herds	56	78.558
Backyard holdings	914	530
Total	2.243	1.240.803

* A swine farm is "active" when at least one animal and/or one movement has been recorded in the considered year;

****** Number of animals is provided by the potential capacity of the holdings per category.

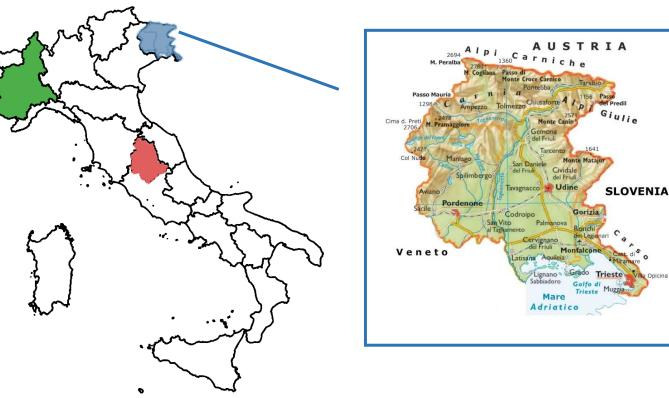


Piemonte – holdings seroprevalence (2013-2018)





Italian Region to be listed in Annex I of Decision 2008/185/EC Friuli Venezia Giulia

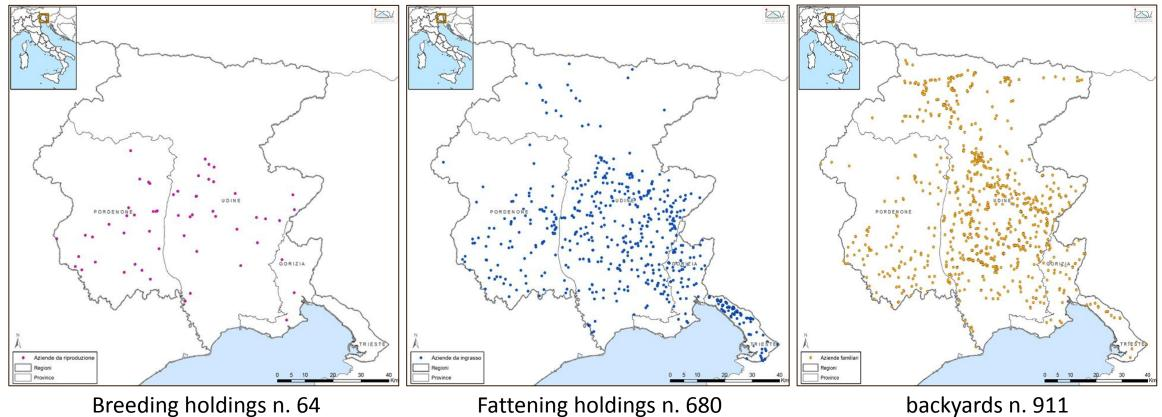


The request of free status according with art. 9 and 10 of Directive 64/432/EEC:

- vaccination prohibited since March 2018
- control plan in wild boars
- compulsory biosecurity measures
- disease has not been present for 4 years.
- serological surveillance (prev. 0.2% conf. 95%)
- n. samples for each holdings with a prev. 20% in breeding holdings, 10% if there are fattening animals, conf. 95%.



Friuli Venezia Giulia - Pig population (2019)





Friuli Venezia Giulia - Current epidemiological situation

Years		Tested holdings	Positive holdings
2017	Breding holdings	48	0
	Fattening holdings	385	0
	Backyard	261	0
	Genetic center	2	0
2018	Breeding holdings	52	0
	Fattening holdings	393	0
	Backyard	339	0
	Genetic center	2	0
2019	Breding holdings	22	0
	Fattening holdings	152	0
	Backyard	100	0
	Genetic center	2	0





Thank you