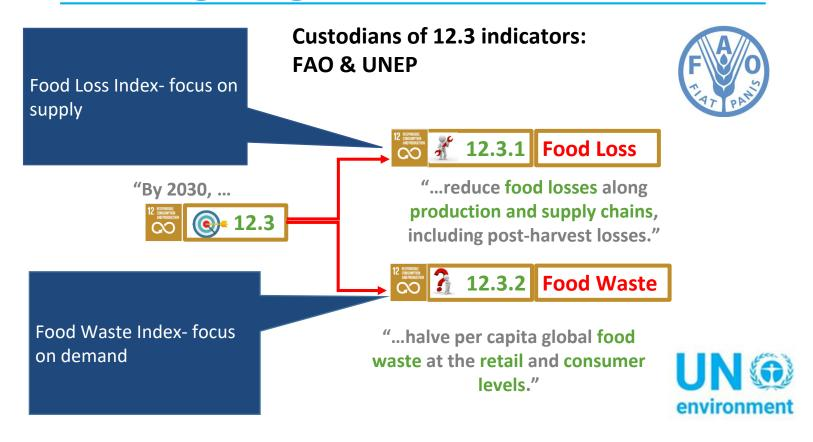


SDG 12.3 and the Food Waste Index EU Food Loss and Waste Platform Meeting March 18th 2021





Tracking Progress on SDG 12.3





17% of all food available at consumer levels is wasted

- 931 million tonnes of food sold to households, retailers, restaurants and other food services wasted in 2019
- Study finds food waste is a global, not just developed world, problem
- 690 million people affected by hunger in 2019 - expected to rise sharply with COVID-19 - and three billion people unable to afford a healthy diet: Consumers need help to reduce food waste at home.
- Food Waste Index report helps countries track progress on UN Sustainable Development Goal 12.3 to halve food waste by 2030

Food Waste Index approach

LEVEL 1

- Modelling and extrapolation
- Provides approximate estimate
- Not suitable for tracking purposes

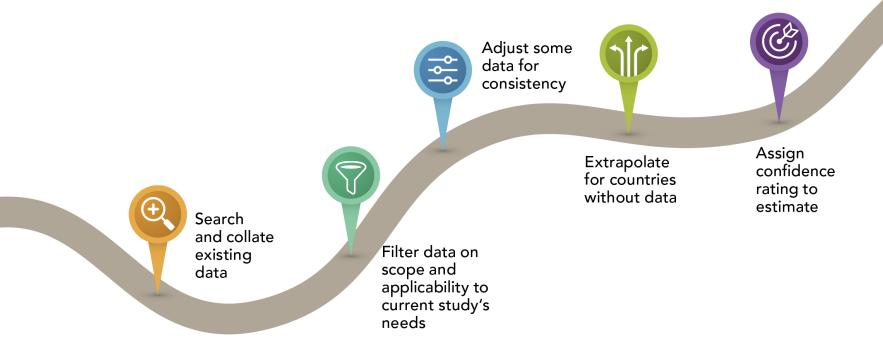
LEVEL 2

- Direct measurement of food waste
- Sufficiently accurate for tracking

LEVEL 3

- Additional information and disaggregation
- Supports development of food waste prevention strategy

Level 1 Data collection approach



152 food waste data points were identified in 54 countries.

Data coverage

la como gracia	Number of countries with measured data				
Income group	Household	Food service	Retail		
High-income	28	18	20		
Upper middle-income	12	3	2		
Lower middle-income	10	2	1		
Low-income	2	0	0		
Total	52	23	23		



152 food waste data points were identified in 54 countries.

Nearly one billion tonnes of food waste

Sector	Global food waste, 2019			
	Average (kg / capita / year)	Total (million tons)		
Household	74	569		
Food service	32	244		
Retail	15	118		
Total	121	931		



Household food waste = 74 kg / person / year





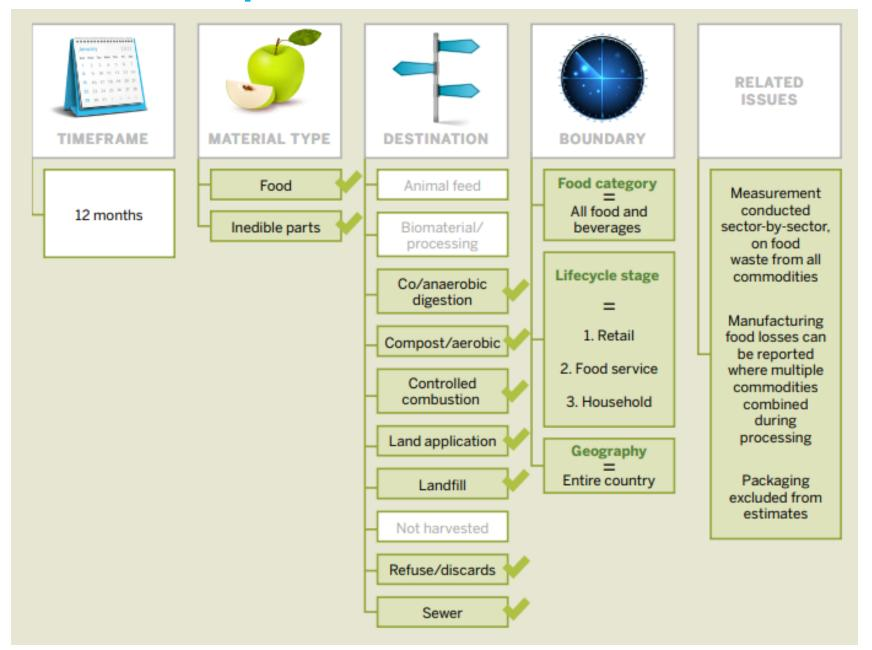


Household food waste, 2019, by World Bank country income group

Income group	Average, kg / capita / year			
High-income	79			
Upper middle-income	76			
Lower middle-income	91			
Low-income	Insufficient data			



Level 2 Scope



Level 2 Appropriate methods of measurement by sector

Sector	Methods of measurement							
Manufacturing (if included)	measurement analysis (for (for food- waste stream only waste in which foo		Volumetric assessment	Mass balance				
Retail		composition analysis (for			Counting/ scanning			
Food service		in which food is mixed with				Diaries (for material going down sewer, home composted or fed to animals)		
Household								

How to Report on SDG 12.3

SDG 12.3 food waste data will be collected using the United Nations Statistics Division (UNSD) / UNEP Questionnaire on Environment Statistics (Waste Section).

- Questionnaire sent out every two years to National Statistical Offices and Ministries of Environment, which will nominate a single food waste focal point in the country to coordinate data collection and reporting.
- Data will be made publicly available in SDG Global Database and in UNEP's Food Waste Index Report, which will be published at regular intervals up to 2030.
- The next questionnaire will be sent to Member States in September 2022, and results will be reported to the SDG Global Database by February 2023.
- Countries do not need to conduct new measurements every two years, or to measure every sector simultaneously. Measuring each sector at least once every four years is recommended.
- Recognizing the efforts and leadership of countries that already measure and report on food waste, with variances in scope or methodology, (gradual) alignment with the Food Waste Index approach is appreciated. This enables consistency between nations and supports a common interpretation of SDG 12.3.

Regional Food Waste Platforms

UNEP launching Regional Food Waste Platforms in Asia Pacific, West Asia, Africa and LAC.

- To address data gap in middle- and low-income countries and catalyze action
- Regional Platforms will support Member States in developing Food Waste
 Baselines (Household, Food Service, Retail) & Food Waste Prevention Strategies
- Using Food Waste Index approach for SDG 12.3 Reporting in 2022
- Quarterly online workshops facilitated by UNEP and WRAP
- South-South Collaboration on measurement challenges and policy approaches
- Excellent opportunity for EU FLW Platform to share its expertise with other regions.

Call for Expressions of Interest for Member States in relevant regions opens today



Thank you

Clementine O'Connor @cxoconnor clementine.oconnor@un.org https://www.unep.org/resources/report/unep-food-wasteindex-report-2021